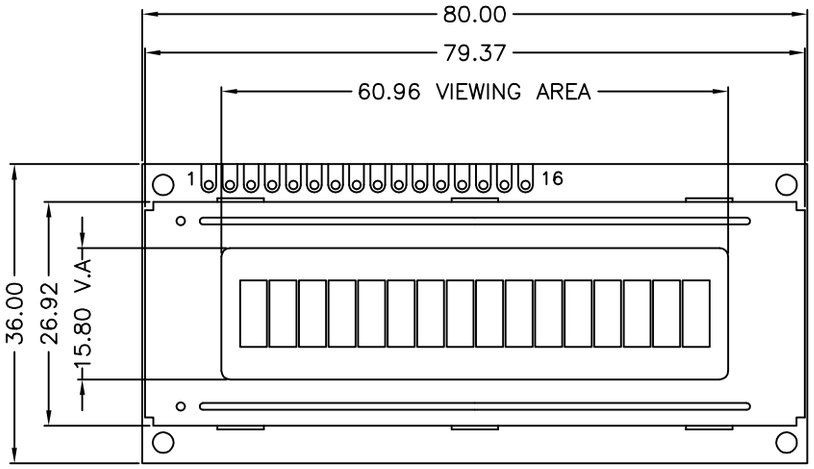

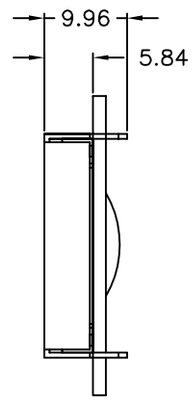

Y–G BACKLIGHT /
NON–BACKLIGHT

CONNECTOR PINOUT			
PIN#	SYBMOL	FUNCTION	
1	VSS	0V	POWER SUPPLY
2	V DD	+5V	
3	V LS		
4	RS	H:DATA INPUT L: INSTRUCTION INPUT	
5	R/W	H: READ L: WRITE	
6	E	ENABLE SIGNAL	
7	DB0	DATA BUS LINES	
8	DB1		
9	DB2		
10	DB3		
11	DB4		
12	DB5		
13	DB6		
14	DB7		
15	–	LED	BACKLIGHT
16	+	LED	

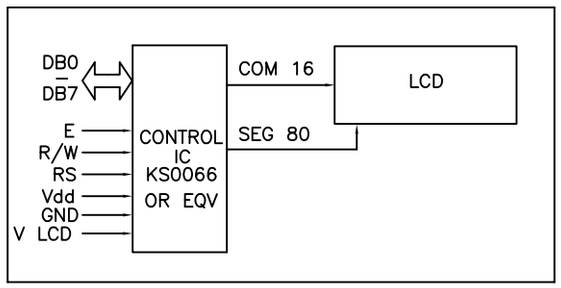

OCULAR FMA1613–02