REV.	DESCRIPTION:	BY	DATE
-	RELEASED	LM	3/10/94
A	ECO#1074	SL	9/6/94
B	ECO# 1858	S.LIN	4/12/98
C	ECO# 2536	W.S.	6/25/98

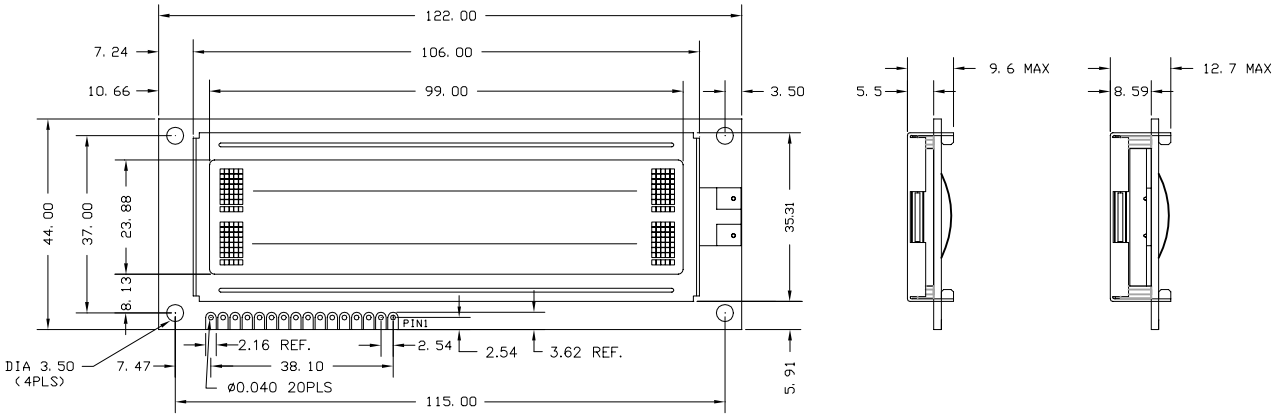

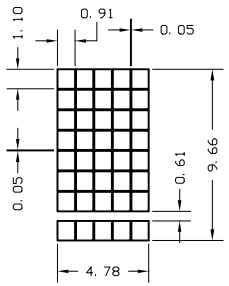

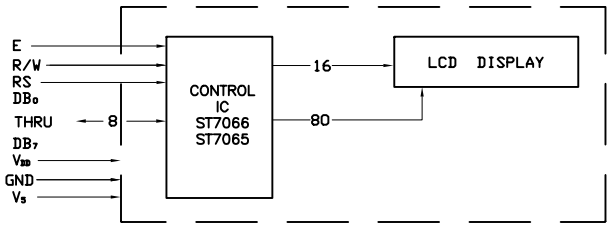

BLOCK DIAGRAM

CONNECTOR PINOUT			
PIN#	SYBMOL	FUNCTIONS	
1	+	LED	ARRAY
2	-	LED	
3	GND	0V	POWER SUPPLY
4	V_{DD}	+5V	
5	V_5		
6	RS	H: DATA INPUT	
		L: INSTRUCTION INPUT	
7	R/W	H: READ	
		L: WRITE	
8	E	ENABLE SIGNAL	
9	DB0		DATA BUS LINES
10	DB1		
11	DB2		
12	DB3		
13	DB4		
14	DB5		
15	DB6		
16	DB7		

NOTES:
1. ALL DIMENSIONS IN MM
2. TOLERANCES UNLESS OTHERWISE SPECIFIED ±0.2MM
3. REFER TO MODULE PRODUCT SPECIFICATION FOR SPECIFIC CONFIGURATIONS AND BILL OF MATERIALS

OCULAR

THIS DOCUMENT IS CONFIDENTIAL PROPRIETARY INFORMATION OF OCULAR CORPORATION AND SHALL NOT BE DISCLOSED OR COPIED OR USED FOR ANY PURPOSE OTHER THAN FOR WHICH IT IS SPECIFICALLY FURNISHED WITHOUT THE PRIOR WRITTEN CONSENT OF OCULAR CORPORATION.

THIRD ANGLE PROJECTION

UNLESS OTHERWISE NOTED:			
UNITS	DECIMAL		
mm [INCH]	X. [X.X] ±0.5 [0.02] X.X [X.XX] ±0.20 [0.008] X.XX [X.XXX] ±0.13 [0.005]		
ANGLES	PLATED THRU HOLES	+0.08 [0.003] -0.03 [0.001]	
±0.5°	NON-PLATED THRU HOLES	+0.08 [0.003] -0.03 [0.001]	

ENGR MANAGER:		DATE:	
DWN BY:	S.LIN	DATE:	2/28/94
DRAWING TITLE:	DM1622 MODULE		
DRAWING No.:	1622MOD	REV:	C
SCALE :		SHEET: 1 OF 1	